




FUBUKI® XF

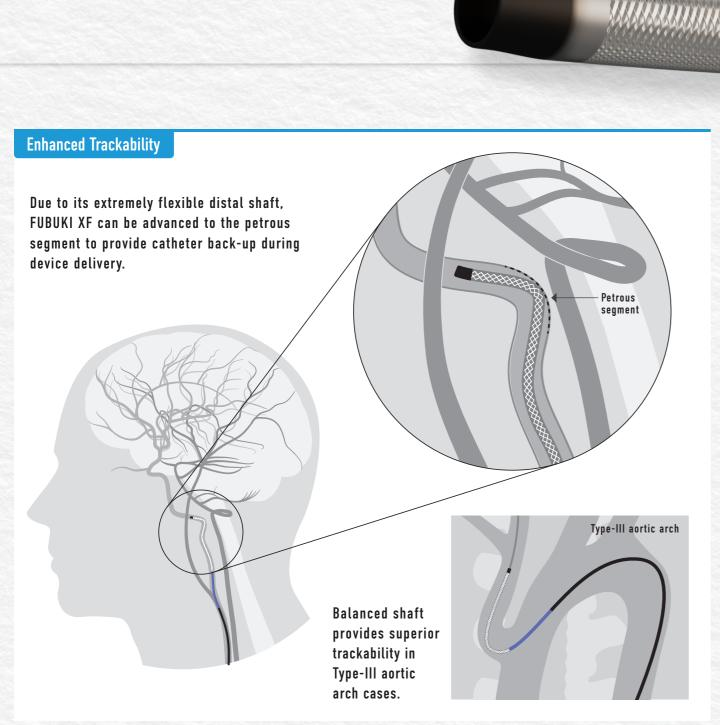
NEUROVASCULAR LONG SHEATH



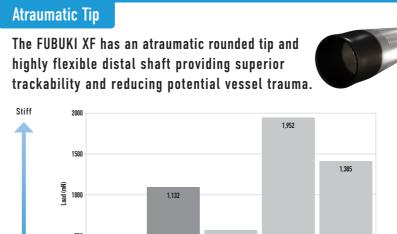
YOUR DREAMS. WOVEN TOGETHER.

FUBUKI® XF

Distal positioning simplifies the procedure; the FUBUKI XF atraumatic tip, enhanced distal trackability, and well-balanced proximal shaft allow for quick and easy distal placement, even in challenging anatomy.



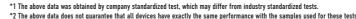
Variable Shaft Stiffness Balanced shaft achieved by 8 transition zones enhances both trackability and support. 1 2 3 4 5 6 7 8 *Image of shaft transition Flexible





Minimal ledge protrusion between dilator and tip provides a seamless transition aiding insertion and trackability.


Seamless Transition



Structure & Ordering Information						
Product	Catalog No.	I.D.	0.D.	Usable Length	Coating Length	Tip Shape
FUBUKI XF 6Fr Long Sheath	FBKX-8A80DY	2.28mm / 0.090"	2.70mm / 8Fr	80cm	8cm	Angle
	FBKX-8S80DY	2.28mm / 0.090"	2.70mm / 8Fr	80cm	8cm	Straight -
	FBKX-8A90DY	2.28mm / 0.090"	2.70mm / 8Fr	90cm	8cm	Angle
	FBKX-8S90DY	2.28mm / 0.090"	2.70mm / 8Fr	90cm	8cm	Straight -
	FBKX-8A100DY	2.28mm / 0.090"	2.70mm / 8Fr	100cm	8cm	Angle
	FBKX-8S100DY	2.28mm / 0.090"	2.70mm / 8Fr	100cm	8cm	Straight -
	FBKX-8A110DY	2.28mm / 0.090"	2.70mm / 8Fr	110cm	8cm	Angle
	FBKX-8S110DY	2.28mm / 0.090"	2.70mm / 8Fr	110cm	8cm	Straight -

FUBUKI XF





© 2022 ASAHI INTECC CO., LTD.

"FUBUKI" is trademark or registered trademark of ASAHI INTECC CO., LTD. in Japan and other countries.

All other trademarks are the property of their respective owners.

Some materials / graphics were provided by Vascular Perspective – www.vascularperspectives.com. MKT0837 Rev A

Manufactured by:

Distributed by:

